#### Author guide



## Main steps of submission and publishing of a study:

Dear Authors,

Below you can find the process and steps of submitting and publishing your articles to CEJER. The whole process takes place within the OJS system, the visibility of the platform is helped with screenshots.

First we take a look at the steps:

- 1. Anonymisation of the study
- 2. Registration on OJS surface
- 3. Submission of the study and plagiarism checking (by the editor)

4. The study will be reviewed, based on the reviewer's opinion, it will either be accepted or revisions will be requested. If the reviewer proposes major changes, another round of reviewers will be run similarly to the previous review

5.: If the reviewer / editor finds the revision appropriate, the study will be accepted for publication

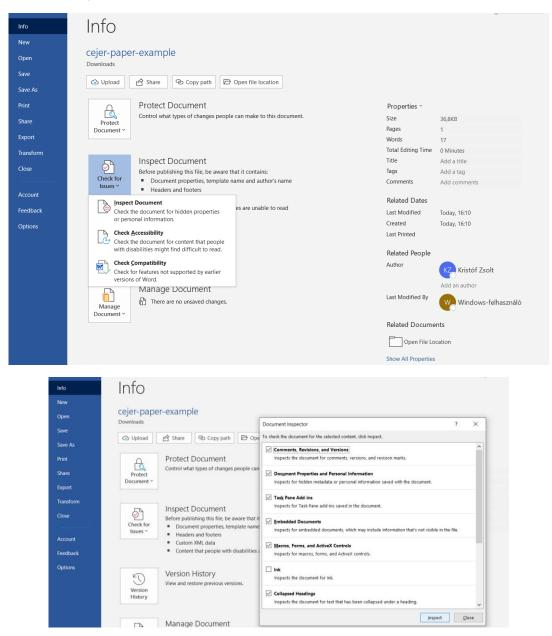
#### The steps of the submission of the publication can be seen below in the form of a step-by-step guide supplemented by screenshots

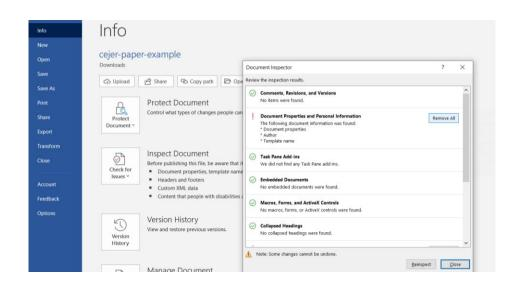
**Step 0: Please check** Submission Preparation Checklist <a href="https://ojs.lib.unideb.hu/CEJER/about/submissions">https://ojs.lib.unideb.hu/CEJER/about/submissions</a>

### Step 1:

Anonymisation of the study: The study should not include the authors' names, affiliations, or other information indicating who the authors of the paper are.

How to anonymize a Word document in word:



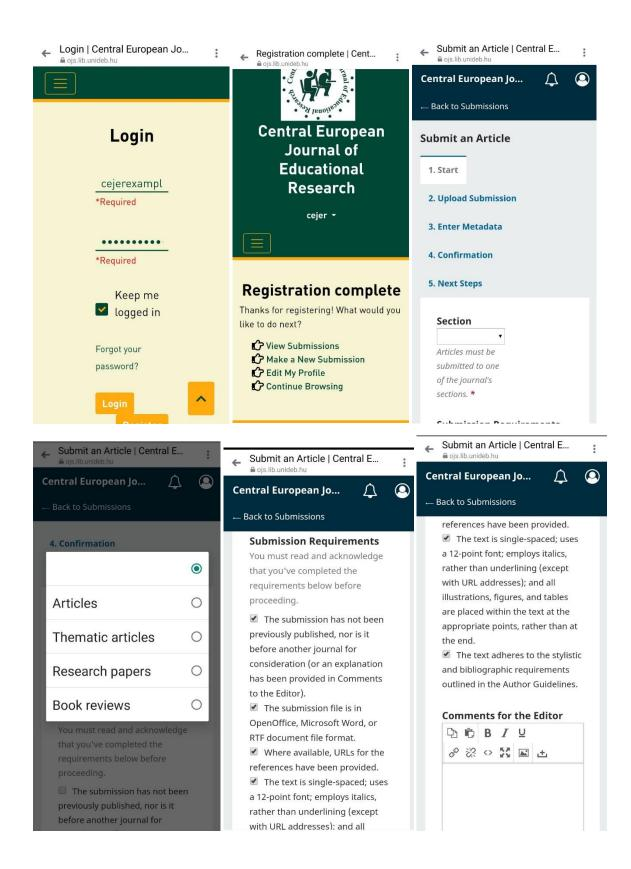


• If the CEJER template is used by the author, the process of publishing might be faster <u>https://ojs.lib.unideb.hu/CEJER/templates</u>

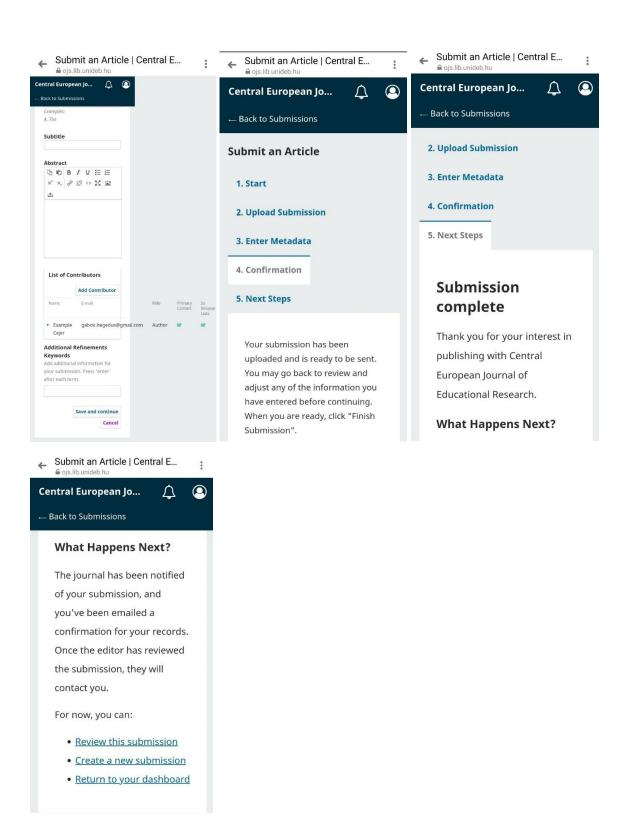
**Step 2:** Registration on the OJS surface (See: Register guide, when the link is available, it will also be inserted here).

# **Step 3: Submission of the ANONIMISED study on the OJS surface**:

https://ojs.lib.unideb.hu/CEJER



← Submit an Article   Central E :	← Submit an Article   Central E a ojs.lib.unideb.hu	← Submit an Article   Central E :			
Central European Jo 🋕 🙆	Central European Jo 🗘 🝳	Central European Jo 🛕 🔕			
$\leftarrow$ Back to Submissions	$\leftarrow$ Back to Submissions	Back to Submissions			
	1. Start				
	2. Upload Submission	1. Start			
Corresponding Contact *	3. Enter Metadata	2. Upload Submission			
Yes, I would like to be	4. Confirmation	3. Enter Metadata			
contacted about this submission.		4. Confirmation			
Yes, I agree to have my data collected and stored according to	5. Next Steps	5. Next Steps			
the <u>privacy statement</u> .		5. Next Steps			
	Files Add File	Files Add File			
Save and continue	Upload any files the				
	editorial team will need to evaluate your submission.	Article Text Edit Remove			
	<u>Upload File</u>	Save and continue			
* Denotes required field		Cancel			
	Save and continue				
<ul> <li>▲ ojs.lib.unideb.hu</li> <li>3. Enter Metadata</li> </ul>		Submit an Article   Central E			
4. Confirmation	4. Confirmation 5. Next Steps	Name Given Name * Family Name How do you prefer to be addressed? Salutations, middle names and			
5. Next Steps	Prefix Title *	suffixes can be added here if you would like.			
Prefix Title *	Subtitle	Contact			
	Abstract *	Email *			
Examples:	D> 10 B I U Ⅱ Ⅲ × ×,	Country Country *			
A, The		User Details			
Subtitle		See below to request authenticated ORCID iD Homepage URL ORCID ID			
	List of Contributors	Affiliation			
Abstract *	Add Contributor	D B J U ∺ ∺ × × 8 ⅔ ↔ X ⊑ ±			
ⓑ ⓑ B <i>I</i> ⊻ ☵ ☱	Name E-mail Role Primary Contact	In Browne Lists			
$X^2 X_2 \mathscr{O} \overset{\sim}{\sim} \overset{\sim}{\sim}$	Cejer Additional Refinements				
±	Keywords Add additional information for your submission. Press 'enter'	Bio Statement (e.g., department and rank)			
	after each term.	Contributor's role * Author Translator			
	Save and continue Cancel	Principal contact for editorial correspondence.			
		Include this contributor in browse lists?			

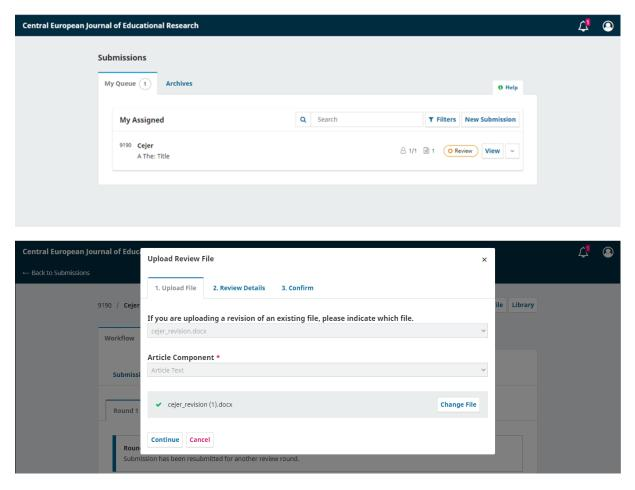


**Step 4:** The study will be sent to an editor, who will communicate with the author within the system from this point on. The author will be notified by email each time (if you do not receive an e-mail, please contact the editor-in chief: Demeter-Karászi Zsuzsa, e-mail address:

<u>zsuzsanna.karaszi@gmail.com</u>, and the editor will contact you by email.

**Step 5:** The editor runs the plagiarism screening on the plagiarism software, if the article is not correct, it will be rejected. Then the corrected article must be submitted again, if appropriate, the editor forwards it to a reviewer, who reviews the article by filling in a review form.

**Step 6:** The editor's opinion will be sent to the author within the system by the editor. The author will be notified by e-mail of the expected time of the revised version, which the author will also be able to upload on the surface.



Central European Journal of Educa	Upload Review File			×	Ç <b>i</b> (2)
	1. Upload File 2. Review Details 3. Confirm			:44 PM	
Name the file (e.g., Manuscript; Table 1) * cejer_revision.docx					
Review	Continue Cancel			Search	
Revisi	ions		24, 2021	Search Upload File	
	17719 cejer_revision.docx			rticle Text	
	w Discussions			Add discussion	
Name	No I	From	Last Reply	Replies Closed	

Central European Journal of	Educ Upload Review File			×	4 🔍
← Back to Submissions					
Ĩ	1. Upload File 2. Review Details	3. Confirm		:44 PM	
1	Revie 217 Revisi Complete Cancel 217 Cancel 217 Complete Cancel	File Added Add Another File	March 25, 2021	Search ad File Article Text	
	Review Discussions			Add discussion	
	Name	From	Last Reply	Replies Closed	
		No Items			
Central European Journal of	Educational Research				4. 📀 Î
← Back to Submissions					
	eviewer's Attachments		March	Q Search	
			March 24, 2021	Q Search	
9			24, 2021	Q. Search , Search Upload File	
Re	CEJER Review Form.docx		24, 2021		
R	CEJER Review Form.docx		24, 2021	Search Upload File	
Re Re	evisions 17719 cejer_revision.docx	From	24, 2021	Search Upload File	

**Step 7**: If the reviewer only requests a small change, there will be no more review circles, if the reviewer requests a major change, the review circle will run again.



**Step 8:** The reviewed version will be accepted and then sent to a native proofreader. Afterwards, the proofread version by the native reviewer will be sent to the author by e-mail. If the final version is approved, it will be published.

Central European Journal of E	Notifications ×		Į	¢	٩
← Back to Submissions	[CEJER] Editor Decision		_		
	2021-04-02 10:49 AM				
Rour	d ·				
	Example Cejer: We have reached a decision regarding your submission to Central European Journal of Educational Research, "A The: Title". Gur decision is to: Accept Submission				ľ
		2:44 PM 0:49 AM			